# RoIP (Radio over IP) Solution for Mine Project









AddPac Technology

Sales and Marketing

#### Contents

- AddPac RoIP Solution
- RoIP Network Diagram
- RoIP Service Examples
- RoIP Call Scenario
- RoIP System Message Flow
- RoIP Solution Components for Mine Project
  - IPNext600 IP-PBX + PTT Server
  - LMR (Land-to-Mobile Radio) Gateways for RoIP Service
  - IP Phones for RoIP Service
  - WSMM(Web Smart Multimedia Manager) for RoIP Solution



## AddPac RoIP Solution

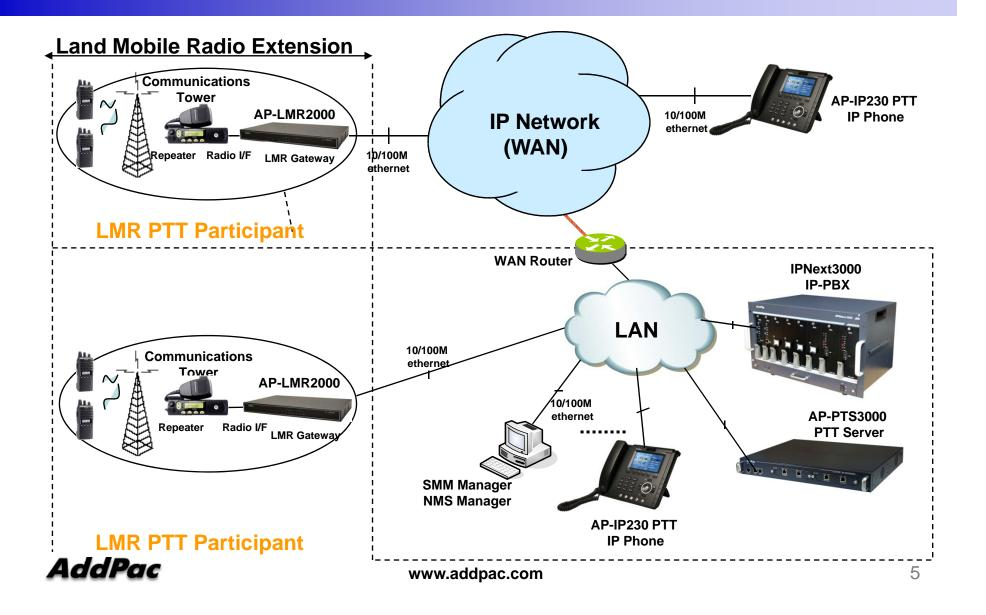
- LMR system overview
  - A LMR(Land Mobile Radio) system is a collection of portable and stationary radio units designed to communicate with each other.
  - LMR is deployed wherever organizations need to have instant communication between geographically dispersed and mobile personnel.
  - Typical LMR system users are public safety organizations (ex: police departments, fire departments, etc).
  - The systems are extended the range of communications by repeaters.
  - The systems are required interoperability with IP network.

## AddPac RoIP Solution

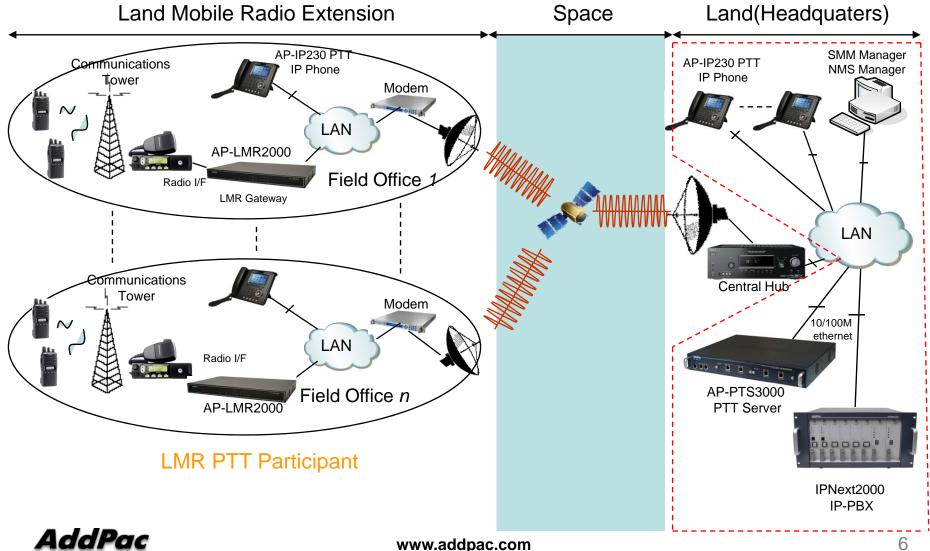
- AddPac RoIP Solution Features
  - LMR Gateway(AP-LMR2000) joins the LMR systems to the IP network through open SIP standard and RTP.
  - The radios are connected to LMR gateway through AddPac radio interface (reference LMR signal).
  - AddPac IP PTT terminals (AP-IP230, AP-IP300 IP Phones, AP-WP100 WiFi-Phone, etc) support the traditional radio user interface(PTT).
  - AddPac IP PTT terminals easy PTT group management user interface.
  - IP-PBX support call management, PTT group management, PTT control and various additional service.
  - PTT Server(AP-PTS3000) support powerful media data relay, broadcasting, multicasting and PTT group management.
  - RoIP Solution supports emergency and group PTT service.



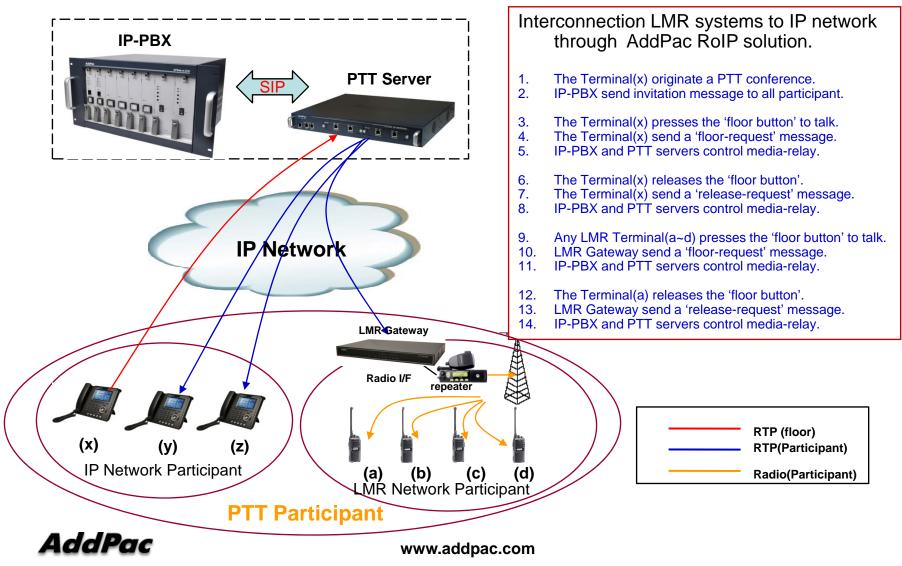
#### RolP Network Diagram (1/2)



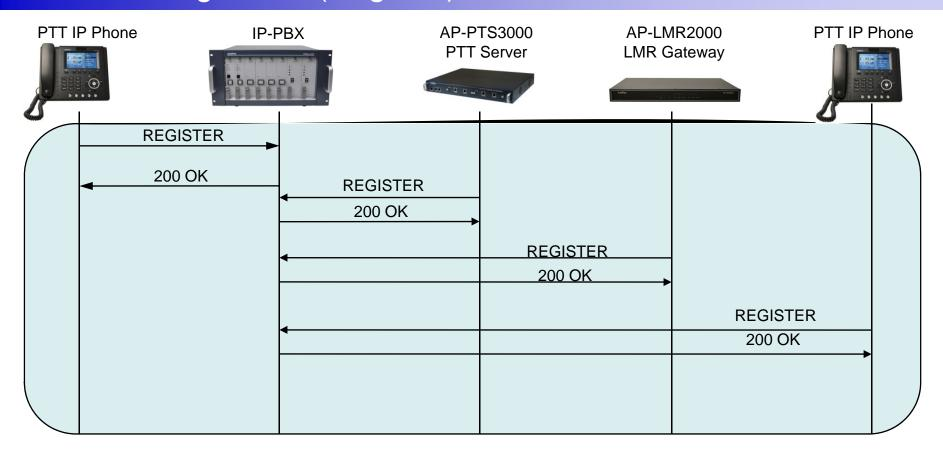
## RolP Network Diagram(2/2)



#### RolP Call Service Examples Interconnection LMR systems through PTT Server



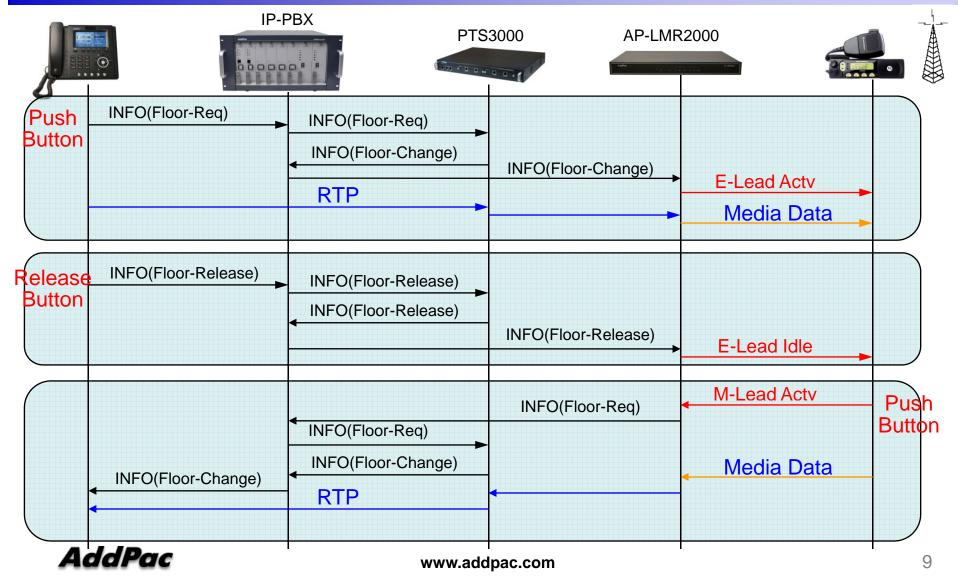
#### RoIP System Message Flow SIP Message Flow (Register)



All Participants register to IP-PBX for PTT service.



#### RolP System Message Flow SIP Message Flow (Floor Control : Push To Talk)

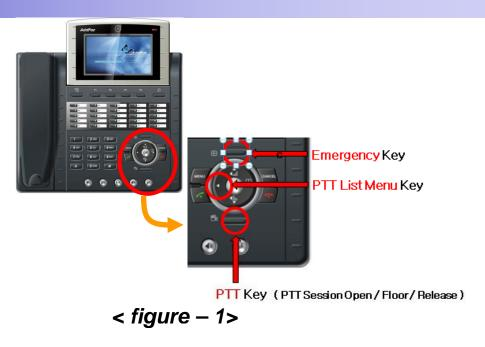


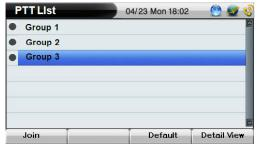
## IP based PTT Call Scenario (1/3)

- Hot key usage
- Move to push to talk List menu
  - 1. **Press PTT key** < figure 1 >

#### – Join

- 1. Move to PTT list menu
- 2. Select a PTT group.
- Press Menu key and select
   'Default' and ok key
  - < figure 2>
- So, If press and hold PTT key, Join to your 'Default' PTT group In Idle state





< figure – 2>

## IP based PTT Call Scenario (2/3)

#### Common Usage

Phase	Originator	Participant
Join	1. Press PTT key	
	2. Input Phone Number or Group Number	
		3. Notify Join w/ effect sound
Communication	Press and hold 'PTT key' and then speak to MIC	
Exit	Explicit exit : 'End key' Implicit exit : Automatic exit by server	



## IP based PTT Call Scenario(3/3)

#### Emergency PTT with Alarm Notification

Phase	Originator	Participant	
Join	<ol> <li>Press right function key         <i>age9 figure – 1&gt;</i> </li> <li>Input Phone Number or Group Number</li> <li>Request emergency PTT service to server</li> </ol>	<ul> <li>3. Notify Alarm w/ siren sound &lt; figure – 1&gt;</li> <li>5. Notify Join w/ effect sound</li> </ul>	eplace current Image to New Or 8001 waiting
Communication	Press and hold 'PTT key' and then speak to MIC < figure – 2> ( Ignore any other PTT and call events )		< figure – 1 >
Exit	Explicit exit : 'End key' Re Implicit exit : Automatic exit by server		eplace current in and to be on and and a set of the one one of the one of the one of the one of the



AddPac

# RoIP Solution Components for Mine Project

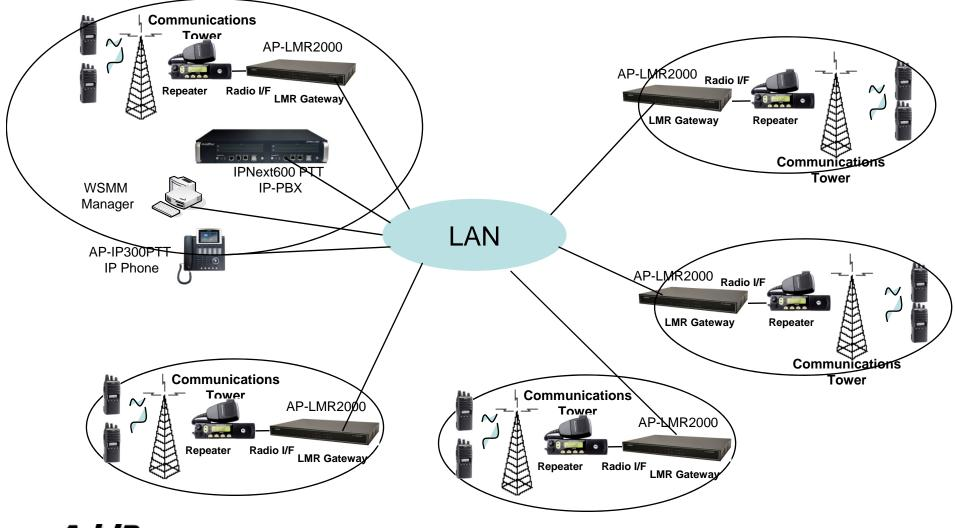


## PTT over IP Solution Product Table

PTT & Paging S/W	IPNext600PTT	AP-IP300 PTT IP Phone	AP-LMR2000 LMR Gateway
Smart Web Manager	IP based PTT Service Support Dial-Out based PTT Service Support Advanced PTT Server Features Emergency PTT Service Support IP-PBX Interworking Service SIP Call Manager System Redundancy Power Redundancy	High End IP Phone 4.3 Inch Color LCD External Audio In/Out Two(2) Fast Ethernet 25 Speed Dial button with Lamp Push-to-Talk Service SIP, H.323 Signaling Support VoIP Codec (G.711,G.729,etc)	Radio over IP Service Support Radio Systems(Motorola, etc) are Extended to IP Network RISC Microprocessor Computing Power Two(2) 10/100Mbps Fast Ethernet One(1) RS-232C Console (RJ45) Two(2) Radio Module Slots for E&M, etc

AddPac

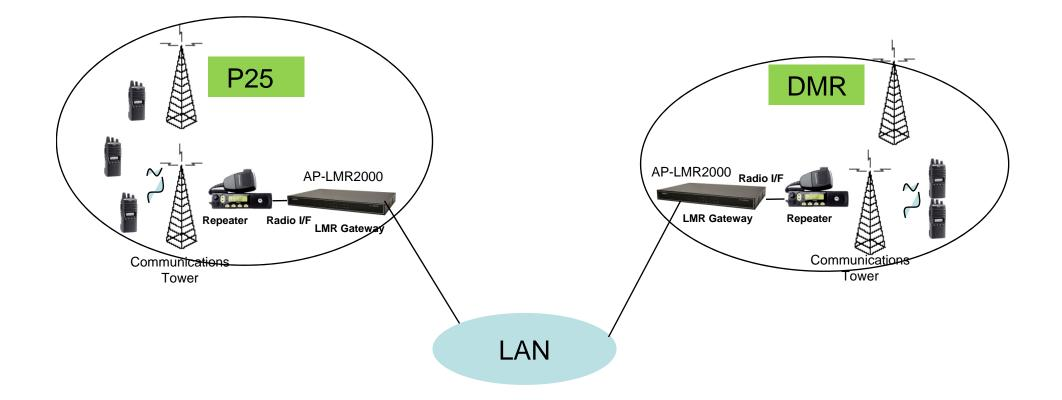
### RolP Network Diagram (Multiple RolP Network)



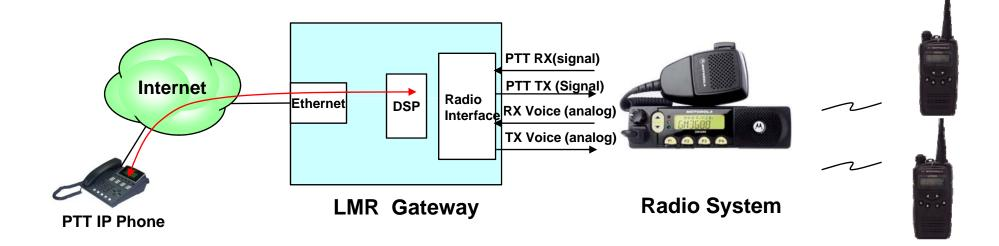
AddPac

www.addpac.com

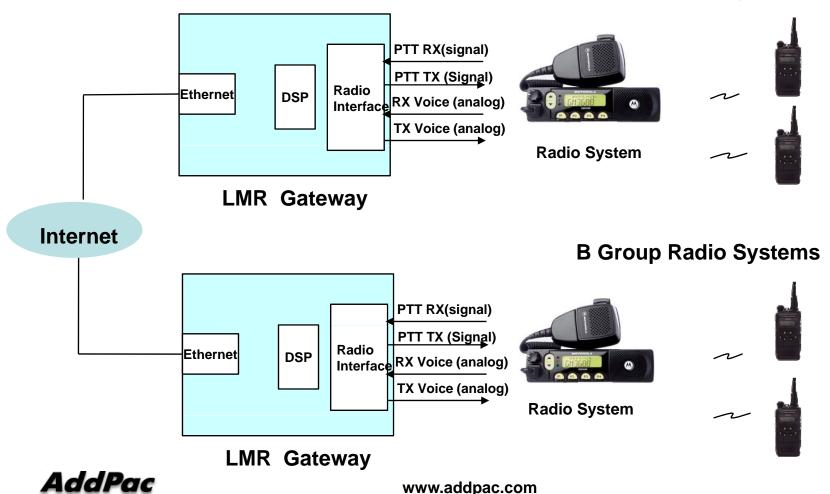
## RolP Network Diagram (1:1 RolP Network)



# System Interface between LMR Gateway and Radio



# Peer-to-Peer LMR Gateway Service (Remote)



A Group Radio Systems

## IPNext 600 PTT IP-PBX System (IP-PBX + PTT Server)





#### **Product** Overview

IPNext600PTT Next Generation IP-PBX System

- SIP Application Server, Proxy, Registrar and Location Server
- Multiple ITSP Trunk with SIP & H.323 Accounts Support
- High Performance PTT Server Solution
- Dual System Redundancy Architecture
  - Two(2) Fast Ethernet Interface / System
- High Perfórmance RISC Architecture
- Powerful Network Protocols (PPPoE, DHCP, Static Routing, etc)
- IPv4/IPv6 Dual Stack
- RTP Proxy Function Embedded for Private IP and IPv6 Address Interworking
- User Presence Service Features for Smart Multimedia Messenger and Smart IP Phone
- IVR Scenario Editor, Voice Mail, Media Service (Coloring), Conference
- Firmware Upgradeable Architecture
- Smart Multimedia Manager for IP-PBX Management
- Smart Messenger Service (click to dial) for Unified Communication
- Smart NMS for Large Scale Deployment
- Advanced Voice QoS Mechanism
- Dual Redundancy Power Module
- Various IP Terminal Support

#### **PTT Server Service**

IPNext600PTT Next Generation IP-PBX System

- IP based PTT Service Support
- Dial-Out based PTT Service Support
  - Multi-Session, Multi-Group
  - PtP (Point-to-Point) Service
- Advanced PTT Server Features
  - 1:1 PTT
  - Group PTT
  - Emergency PTT with Alarm Notification
- Emergency PTT Service Support
- IP-PBX Interworking Service
- IP Terminal Interworking Service (Wi-Fi Phone, IP Phones, Soft Phone, Smart Phone Application)
- PTT Solution with Outstanding Network Service Capability



IPNext600PTT Next Generation IP-PBX System

- 64bit High-End Microprocessor Computing Power
- Main Chassis
  - Dual Redundancy CPU Boards for System Fault Tolerant
    - Two(2) 10/100Mbps Gigabit Ethernet
    - One(1) RS-232C Console (RJ45)
  - Dual Redundancy Power Supply Module
  - Hot-Swap Features



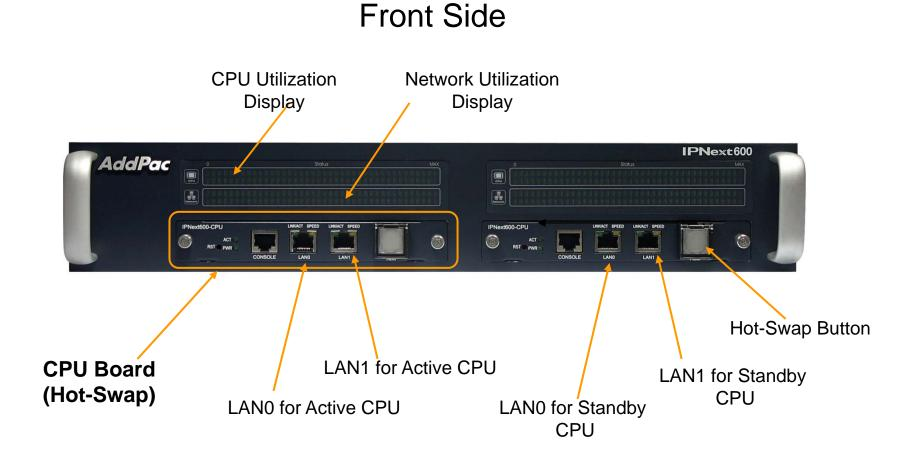


RISC

CPU

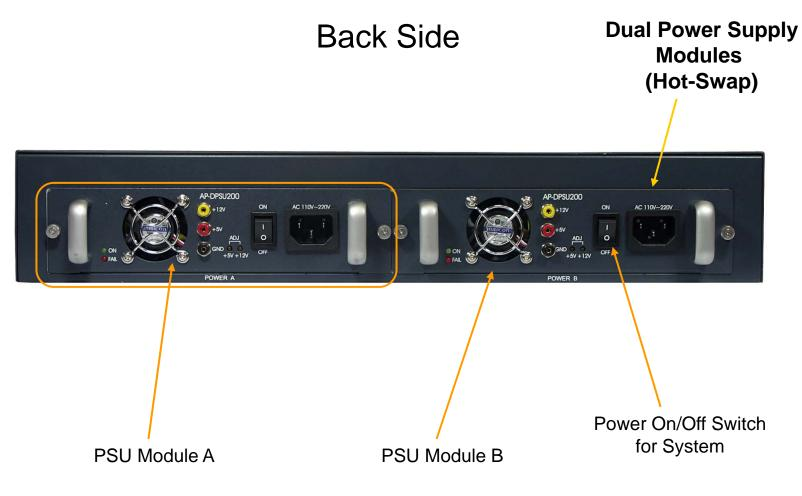
IPNext600PTT Next Generation IP-PBX System

RISC CPU



www.addpac.com

IPNext600PTT Next Generation IP-PBX System



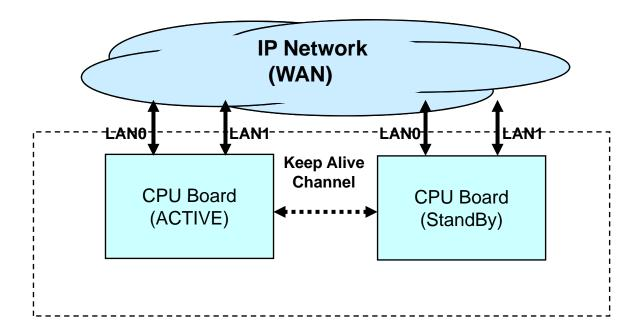


www.addpac.com

#### System Redundancy Features

IPNext600PTT Next Generation IP-PBX System

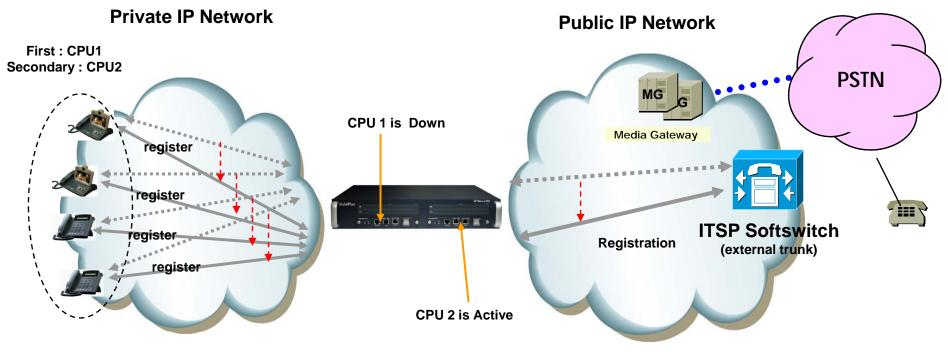
IPNext600PTT System Block Diagram



#### System Redundancy Features

IPNext600PTT Next Generation IP-PBX System

- Active Active Duplication Scheme
- Active Standby Duplication Scheme
- VRRP based Duplication Scheme



Active – Standby Duplication Scheme (example)



www.addpac.com

## AP-IP300 IP Phone for PTT Service





#### Main Features

#### AP-IP300 IP Phone

- 4.3 Inch Color LCD Display
- External I/O Interface
  - Audio In/Out
  - Two(2) Fast Ethernet Interface
  - PSTN FXO Interface (optional)
- PoE (Power over Ethernet) Support
- 25 Speed Dial button with Presence Indication Lamp
- Audio Broadcasting Controller & Terminal
- Providing Powerful Push-to-Talk Service
- Powerful Color GUI
- IPv4/IPv6 Address Support
- SIP, H.323 Signaling Support
- High-end Error Resilient Against Various Packet Error



#### AP-IP300 IP Phone

- RISC+DSP Microprocessor Computing Power (Dual Processor Architecture)
- High Quality 4.3 Inch Color LCD Panel
- 25 Speed Dial Key & User Presence Indication LED
- Optional PSTN Backup Interface
  - FXO Interface
- High quality Audio and Voice Interface
  - Stereo Audio Input Connector
  - Stereo Audio Output Connector
- Network Interface
  - Two(2) 10/100Mbps Fast Ethernet
- USB Host Mode Interface
  - USB Memory(Flash, HDD), etc
- Power Supply
  - Power over Ethernet
  - External Power Adaptor (5V, 3A)





AP-IP300 IP Phone





## AP-LMR2000 LMR(Land-to-Mobile Radio) Gateway



#### Contents

- Product Overview
- Hardware Specification
- LMR(Land-to-Mobile Radio) Service
- RoIP System Message Flow Diagram

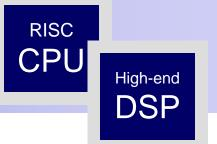
#### **Product** Overview

- Radio over IP Service Support
- Radio Systems(Motorola, etc) are Extended to IP Network
- High Performance RISC & Programmable DSP Architecture
- Two(2) 10/100Mbps Fast Ethernet (IP Share ,etc)
- High Performance LAN-to-LAN Routing Capability
- Two(2) Module Slots for Radio Interface (E&M, etc)
- VoIP Codec : G.711/G.726/G.723/G.729, VAD, etc
- Powerful Network Protocols (PPPoE, DHCP, Static Routing, etc)
- IPv4/IPv6 Dual Stack Support
- SIP/H.323 Dual Concurrent Signaling Protocols
- Firmware Upgradeable Architecture
- Advanced Voice QoS Mechanism
- Powerful Web based Management
- RS232C Port Support for Command Line Interface




- RISC Microprocessor Computing Power
- Main Chassis
  - Network Interface
    - Two(2) 10/100Mbps Fast Ethernet
    - One(1) RS-232C Console (RJ45)
  - Two(2) Radio Module Slots for E&M, etc
  - Internal Power Supply





AP-LMR2000 LMR Gateway

#### AP-LMR2000 Back Side



#### AP-LMR2000 LMR Gateway

#### Example : AP-RADIO2 E&M Interface Module for Radio Interworking





#### AP-LMR2000 LMR Gateway

#### Example : E&M Interface for Radio Interworking

Lead Name	Pin	Description	
E (Ear or Earth)	Pin 7	Signal wire asserted by the router toward the connected device. Typically mapped to the push-to-talk (PTT) lead on the radio.	
M (Mouth or Magnet)	Pin 2	Signal wire asserted by the router toward the connected device. Typically mapped to the push-to-talk (PTT) lead on the radio.	
SG (Signal Ground)	Pin 8	Used on E&M signaling Types II, III, and IV.	
SB (Signal Battery)	Pin 1	Used on E&M signaling Types II, III, and IV.	
Two-Wire Mode	-		
T1/R1 (Tip-1/Ring-1)	Pin 4,5	In two-wire operation, the T1/R1 leads carry the full-duplex audio path.	
Four-Wire Mode			
T/R (Tip/Ring)	Pin6,3	In a four-wire operation configuration, this pair of leads carries the audio in from the radio to the router and would typically be connected to the line out or speaker of the radio.	
T1/R1 (Tip-1/Ring-1)	Pin5,4	In a four-wire operation configuration, this pair of leads carries the audio out from the router to the radio and would normally be connected to the line in or microphone on the radio	



#### LMR Service

AP-LMR2000 LMR Gateway

#### • LMR system overview

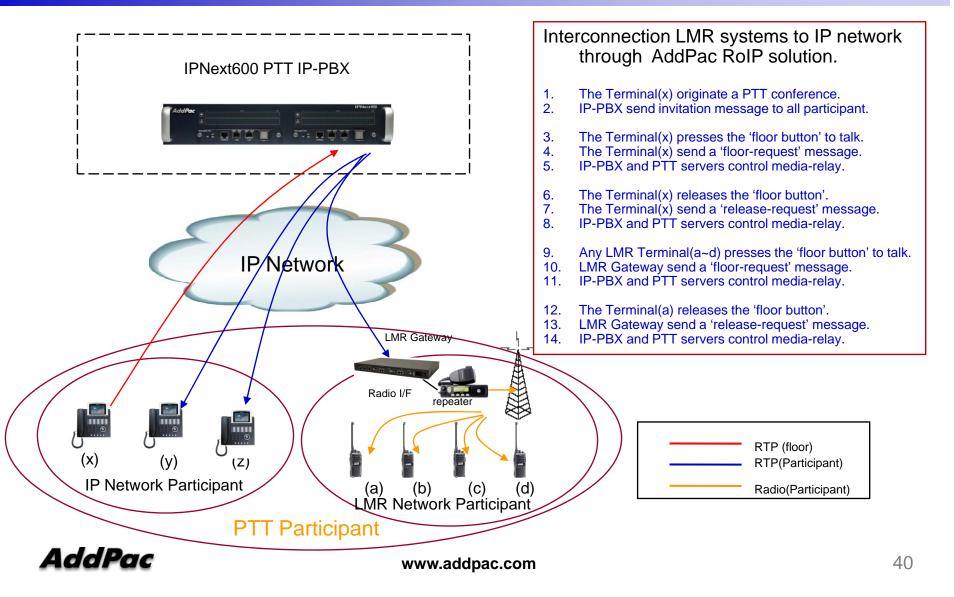
- A LMR(Land Mobile Radio) system is a collection of portable and stationary radio units designed to communicate with each other.
- LMR is deployed wherever organizations need to have instant communication between geographically dispersed and mobile personnel.
- Typical LMR system users are public safety organizations (ex: police departments, fire departments, etc).
- The systems are extended the range of communications by repeaters.
- The systems are required interoperability with IP network.

#### LMR Service

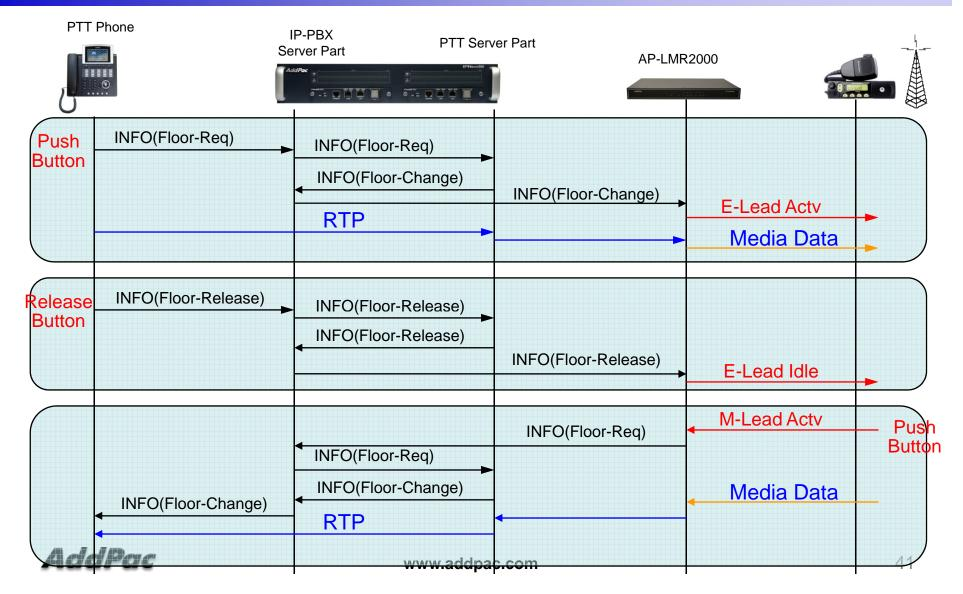
- AddPac RoIP Solution Features
  - LMR Gateway(AP-LMR2000) joins the LMR systems to the IP network through open SIP standard and RTP.
  - The radios are connected to LMR gateway through AddPac radio interface (reference LMR signal).
  - AddPac IP PTT terminals (AP-IP230, AP-IP300 IP Phones, etc) support the traditional radio user interface(PTT).
  - AddPac IP PTT terminals easy PTT group management user interface.
  - IP-PBX support call management, PTT group management, PTT control and various additional service.
  - PTT Server(AP-PTS3000) support powerful media data relay, broadcasting, multicasting and PTT group management.
  - RoIP Solution supports emergency and group PTT service.

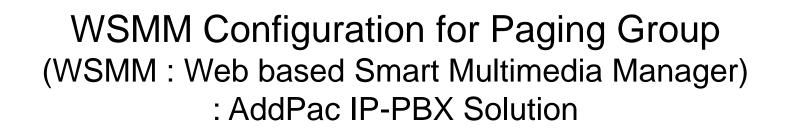


## LMR Service Examples



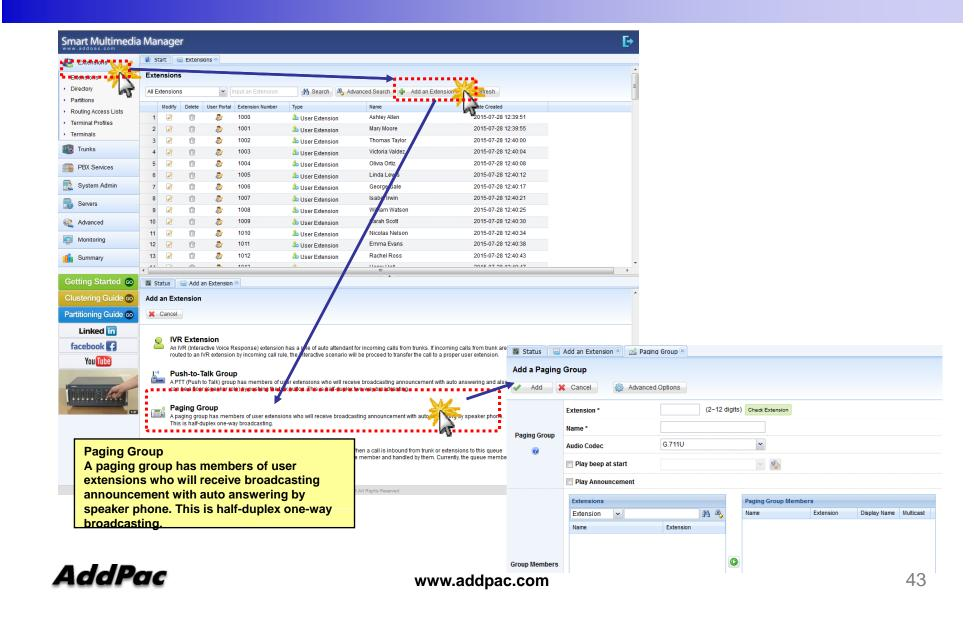
## **RolP System Message Flow**







### Extension – Paging Group



## Paging Group Configuration

#### E+ Smart Multimedia Manager Extensions 📓 Status 🛛 📾 Add an Extension 🛎 📑 Paging Group 🦉 Paging Extension Extensions This is paging extension number to make the Directory Add a Paging Group Partitions paging by dialing digits. Add 🔀 Cancel Advanced Options Routing Access Lists Terminal Profiles 9000 (2~12 digits) Check Extension Extension number is valid. Extension <sup>1</sup> Description Terminals Name \* A paging group has members Paging Group Trunks Play Announcement of user extensions who will G.711U ~ Audio Codec receive broadcasting announcement with auto Announcement ¥ 🌖 PBX Services Closing Notification Play beep at start 👻 🌖 answering by speaker phone. Beep Sound 3 This is half-duplex one-way \$ Repeat Count 1 📃 System Admin broadcasting. Only authorized Play Announcement by dialing the paging extension. ÷ Retry Count 2 Servers Paging Group Members Extensions Extension AA 🐴 Name Extension Display Name Multicast $\mathbf{v}$ 🔶 sec Related Links Retry Interval 3 Advanced 1002 Off a Thomas Taylor Name Extension User Extension Close on Caller Drop Call 1003 Off V 1000 🚵 Ashley Allen 🏝 Victoria Valdez Monitoring Announcement and Tones 1001 1004 Off 👛 Mary Moore 🔓 Olivia Ortiz Partitions **Play Announcement** O Summary **Group Members** 1005 Off 1007 å Isabel Irwin 🚨 Linda Lewis If enabled, group members will hear 🔕 👌 George Gale 1006 Off 1008 0 å William Watson announcement at broadcasting. The Getting Started 💿 🏝 Sarah Scott 1009 announcement can be selected among **Group Members** 🔓 Nicolas Nelson 1010 Clustering Guide GO announcement files and can be uploaded 1011 These members can receive broadcasting a Emma Evans Partitioning Guide co at Announcements and Tones menu. 1012 announcement. Specify Phone Number: Linked in facebook Extensions Authorized Members You Tube Search: Extension 🗸 AA 80 Name Extension Display Nam Multicast ashley Allen 1000 Of Name Extension Authorization O Off 1001 1002 any Moore Members a Thomas Taylor 0 1003 A Victoria Valdez 1004 Le Olivia Ortiz Authorization Members 1005 🔓 Linda Lewis Only these authorized member can start this 1006 🚨 George Gale paging by dialing the paging extension digits. Advanced Options Copyright @ AddPac 1999-2015 All Rights Reserv Aaarac www.addpac.com

# Thank you!

#### AddPac Technology Co., Ltd. Sales and Marketing

Phone +82.2.568.3848 (KOREA) FAX +82.2.568.3847 (KOREA) E-mail sales@addpac.com

